

MOON WITH DECORATIVE FRONT PANEL

Low noise and low power exhaust axial fan with air flow up to 155 m³/h



Air flow: up to 155 m³/h 43 l/s



Power: from 8 W SFP: from $0.33 \, \text{W/l/s}$



Noise level: from 27 dBA



Features





- Continuous or periodic exhaust ventilation of bathroom, showers, kitchens and other residential premises.
- Wall and ceiling mounting.
- Modern design and aesthetic look.
- The casing, impeller and the front panel are made of high-quality and UV-resistant ABS plastic.
- The aerodynamic design of the impeller ensures high air flow and low noise level.
- The fan outlet pipe incorporates specially designed air rectifiers to reduce air turbulence, noise level and increase air pressure.
- The fan is equipped with a specially designed backdraft damper to prevent back flow and heat losses during the fan standby.
- o Ventilation shaft mounting or connection to ∅ 100 mm and ∅ 125 mm air ducts.

Motor



- Reliable motor with low energy demand.
- Designed for continuous operation and requires no maintenance.
- Equipped with overheating protection.
- Equipped with ball bearings.

Options (|







Model	Moon 100 / Moon 100 (220-240V/60Hz) / Moon 125					
Option	S	Т	TR	ST	Н	SH
Pull cord switch	•			•		•
Turn-on delay timer			•	•	•	•
Turn-off delay timer		•	•	•	•	•
Humidity sensor					•	•

- o Turn-on delay timer
 - Turn-on delay time of 45 seconds.
- o Turn-off delay timer
 - Adjustable delay from 2 to 30 minutes.
- Humidity sensor
 - Humidity sensor activation threshold is adjustable from 60 % to 90 %.

Control

Manual:

- The fan is operated via a light switch (not included in the delivery set).
- The fan is operated via the built-in pull cord switch «S» (option).

- By the MCD 60/0.3 electronic control unit. The control unit is supplied separately.
- o By the timer (option). When the fan is turned on by the external switch, the turn-on delay timer is activated for 10 seconds up to 2 minutes. After the external switch is turned off, the fan keeps operating for a set turn-off delay time period, adjustable from 2 to 30 minutes.
- By the timer and the humidity sensor (option). If the humidity level in the room exceeds the set value (60-90 %), the fan switches on automatically and operates until the humidity level drops to the standard level. Then the fan continues operating within the time period according to the turn-off delay timer setting (from 2 to 30 minutes) and shuts down.






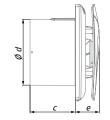
MOON

WITH DECORATIVE FRONT PANEL

Overall dimensions and mounting

- The fan is installed directly into the ventilation shaft.
- Flexible duct connection is recommended in case of the remote ventilation shaft location. The air duct is connected to the fan exhaust spigot with a clamp.
- Fixation to the wall or ceiling with screws.



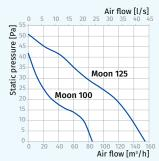


Dimensions [mm]	□а	с	Ø d	е
Moon 100	180	79	99	38
Moon 125	180	85	124	45

Designation key			
Moon	100	(220-240V/60Hz)	Н
Model	Spigot diameter	Frequency 60 Hz	Option

Technical data Moon 100 (220-240V/60Hz) Model Moon 100 Moon 125 Voltage [V] 220-240 220-240 220-240 Frequency [Hz] 50 60 50 Power [W] 8 8 18 Current [A] 0.05 0.05 0.11 RPM [min-1] 2000 2000 2200 Air flow $[m^3/h (l/s)]$ 85 (24) 85 (24) 155 (43) SFP [W/l/s] 0.33 0.33 0.42 27 32 Sound pressure level [dBA]* 27 Weight [kg] 0.51 0.51 0.75







Application example



RESIDENTIAL VENTILATION | 2021